- 17. Rozanski, K., Araguás-Araguás, L. & Gonfiantini R. in Climate Change in Continental Isotopic Records (eds Swart, P. K., Lohmann, K. C., McKenzie, J. & Savin, S.) 1-36 (American Geophysical Union Geophysical Monograph 78, Washington DC, 1993).
- 18. COHMAP Members. Climatic changes of the last 18 000 years: observations and model simulations
- 19. Hendy, C. H. The isotopic geochemistry of speleothems I. The calculation of the effects of different modes of formation on the isotopic composition of speleothems and their applicability as paleoclimate indicators. Geochim. Cosmochim. Acta. 35, 801-824 (1971).
- 20. Technical Report Series No. 331, 781 (International Atomic Energy Agency, Vienna, 1992).
- 21. Lean, J., Beer, J. & Bradley, R. Reconstruction of solar irradiance since 1610: Implications for climate change. Geophys. Res. Lett. 22, 3195-3198 (1995).
- 22. Wang, L. et al. East Asian monsoon climate during the Late Pleistocene: high resolution sediment records from the South China Sea. Mar. Geol. 156, 245-284 (1999).
- 23. Cook, E. R., D'Arrigo, R. D. & Briffa, K. R. A reconstruction of the North Atlantic oscillation using tree-ring chronologies from North America and Europe. Holocene 8, 9-17 (1998).
- 24. Stocker, T. F. & Wright, D. G. Rapid changes in ocean circulation and atmospheric radiocarbon. Paleoceanography 11, 773-795 (1996).
- 25. Dickson, R. R. Eurasian snow cover versus Indian monsoon rainfall—An extension of the Hahn-Shukla results. J. Clim. Appl. Meteorol. 23, 171-173 (1984).
- 26. Meehl, G. A. Influence of the land surface in the Asian summer monsoon, external conditions versus internal feedbacks. J. Clim. 7, 1033-1049 (1994).
- 27. Haigh, J. D. The impact of solar variability on climate. Science 272, 981-984 (1996).
- 28. Ivanovich, M. & Harmon, R. S. Uranium Series Disequilibrium: Applications to Environmental Problems (Clarendon, Oxford, 1993).
- 29. Frank, N., Braun, M., Hambach, U., Mangini, A. & Wagner, G. Warm period growth of travertine during the last interglaciation in southern Germany. Quat. Res. 54, 38-48 (2000).
- 30. Schulz, M. & Stattegger, K. Spectral analysis of unevenly spaced paleoclimatic time series. Comput. Geosci. 23, 929-945 (1997)

Supplementary information is available on Nature's World-Wide Web site (http://www.nature.com) or as paper copy from the London editorial office of Nature.

Acknowledgements

We thank D. Sanz for caving assistance; R. Eichstädter for technical assistance; M. Stuiver, A. Baker and D. Ford for suggestions; and S. Clemens for comments.

Correspondence and requests for materials should be addressed to S.B. (e-mail: sburns@geo.umass.edu).

Metamorphic devolatilization of subducted marine sediments and the transport of volatiles into the Earth's mantle

D. M. Kerrick* & J. A. D. Connolly†

Volatiles, most notably CO₂, are recycled back into the Earth's interior at subduction zones^{1,2}. The amount of CO₂ emitted from arc volcanism appears to be less than that subducted, which implies that a significant amount of CO2 either is released before reaching the depth at which arc magmas are generated or is subducted to deeper depths. Few high-pressure experimental studies³⁻⁵ have addressed this problem and therefore metamorphic decarbonation in subduction zones remains largely unquantified, despite its importance to arc magmatism, palaeoatmospheric CO₂ concentrations and the global carbon cycle⁶. Here we present computed phase equilibria to quantify the evolution of CO₂ and H₂O through the subduction-zone metamorphism of carbonate-bearing marine sediments (which are considered to be a major source for CO₂ released by arc volcanoes⁶). Our analysis indicates that siliceous limestones undergo negligible devolatilization under subduction-zone conditions. Along hightemperature geotherms clay-rich marls completely devolatilize before reaching the depths at which arc magmatism is generated, but along low-temperature geotherms, they undergo virtually no devolatilization. And from 80 to 180 km depth, little devolatilization occurs for all carbonate-bearing marine sediments. Infiltration of H₂O-rich fluids therefore seems essential to promote subarc decarbonation of most marine sediments. In the absence of such infiltration, volatiles retained within marine sediments may explain the apparent discrepancy between subducted and volcanic volatile fluxes and represent a mechanism for return of carbon to the Earth's mantle.

A premise of our work is that realistic modelling of metamorphic devolatilization of subducted lithologies is only possible on the basis of phase equilibria in chemical systems closely approximating actual bulk compositions. Our studies on metamorphic devolatilization of the other two main carbonate-bearing lithologies involved in subuction zones (ophicarbonates and metabasalts) are considered elsewhere^{2,7}. Carbonate is abundant in two main pelagic marine sediment lithologies⁸: (1) siliceous limestones and (2) clay-carbonates (marls). From the database of ref. 8 (see Supplementary Information) we selected bulk compositions of siliceous limestones from the Marianas and Vanuatu trenches, a marl from the Antilles trench and their average marine sediment bulk composition (denoted 'GLOSS' in ref. 8). Our computations account for the oxide components: SiO₂, Al₂O₃, FeO, MgO, CaO, Na₂O, K₂O, CO₂

For each marine sediment bulk composition, the corresponding phase diagram section (Fig. 1) was computed as a function of pressure (P) and temperature (T) by free-energy minimization⁹. The thermodynamic database of ref. 10 was used for the properties of all end-member species, and mineral solutions were modelled as described elsewhere⁹. Thermodynamic data for H₂O, CO₂ and their mixtures were computed from the equation of state given in ref. 11. To track metamorphic devolatilization along the top of subducted slabs, we adopted the geotherms¹² for the subduction zones of northwestern and southeastern Japan (Fig. 1). These geotherms are reasonable approximations for the respective extremal lowtemperature and high-temperature geotherms for subduction zones (S. M. Peacock, personal communication).

Because of compositional degrees of freedom in the crystalline and fluid phases, the phase diagram sections are dominated by multivariant phase fields. Consequently, both mineral modes and compositions vary continuously along geotherms (Fig. 2). Phase relations along geotherms up to a pressure $P \approx 3$ GPa change significantly (Fig. 1) because of intersection with numerous phase field boundaries. However, at P > 3 GPa, the geotherms are subparallel to the phase field boundaries (Fig. 1); consequently, little reaction occurs along geotherms at P > 3 GPa. The differences between these regimes are illustrated in Fig. 2. Accordingly, significant changes in the mineralogy and mineral proportions occur up to $\sim 800\,^{\circ}\text{C}$ ($P \approx 3\,\text{GPa}$) whereas there is comparatively little variation above ~800 °C.

The fluid composition (Fig. 2) is controlled by multivariant equilibria involving carbonates and hydrous phases. The rise in the mole fraction of CO₂, X_{CO_2} , up to ~750 °C correlates with consumption of carbonates (Fig. 2), whereas the diminution in X_{CO} above ~750 °C occurs because of aragonite production. To track loss of volatiles we computed the percentage (by weight; wt%) of H₂O and CO₂ for carbonate-bearing marine sediments as a function of pressure and temperature (Fig. 3). In the lower-pressure half of Fig. 3, the negative P-T slopes of the wt% H_2O isopleths reflect negative slopes of phase field boundaries (Fig. 1). In contrast to isopleths with negative slopes at lower pressures, isopleths are subparallel to geotherms at P > 2-3 GPa (Fig. 3).

Siliceous limestones release about 1 wt% CO_2 and 1 wt% H_2O along the high-temperature geotherm (Fig. 3c, d). Because less CO₂

^{*} Department of Geosciences, The Pennsylvania State University, University Park, Pennsylvania 16802, USA

[†] Earth Sciences Department, Swiss Federal Institute of Technology, 8092 Zurich,

and H₂O are released along lower-temperature geotherms, most of the volatile content of siliceous limestones is retained to depths of 180 km and thus such lithologies would undergo little devolatilization upon subduction. This conclusion is compatible with the existence of ultrahigh-pressure marbles¹³.

In contrast with siliceous limestones, $\rm H_2O$ -rich lithologies with low initial carbonate contents (that is, clay-rich marls) are predicted to undergo considerably more devolatilization (Fig. 3b). Along the high-temperature geotherm, all of the initial $\rm CO_2$ (4 wt%) and most of the initial $\rm H_2O$ (10–11 wt%) is released by 90 km depth (that is, forearcs). For geotherms in the lower-temperature half of the area bounded by the limiting geotherms (Fig. 3b), relatively little $\rm CO_2$ and $\rm H_2O$ would be released. For various geotherms in the higher-temperature half of the area bounded by the limiting geotherms (Fig. 3b), there are significant differences in the amount of devolatilization.

For the carbonate-bearing protoliths considered here, the geotherms at 80-180 km are subparallel to the H₂O and CO₂ isopleths (Fig. 3); thus, little or no devolatilization is expected. Consequently, for closed-system behaviour, subducted carbonatebearing marine sediments would not provide a source of volatiles for arc magmatism. However, decarbonation of marine sediments at these depths may be driven by infiltration of H₂O-rich fluids originating from intercalated hydrous pelagic or terrigenous sediments, and/or metabasalts in the subjacent slab. Computed⁷ and experimentally determined¹⁴ high-pressure phase equilibria imply that significant proportions of the initial H₂O in subducted oceanic metabasalts are released under forearcs and subarcs. Infiltration of the evolved fluid into the overlying subducted sediments would induce decarbonation. But because there are no major dehydration 'pulses' in subducted metabasalts under volcanic arcs^{7,14}, no corresponding pervasive infiltration of water from dehydrating meta-

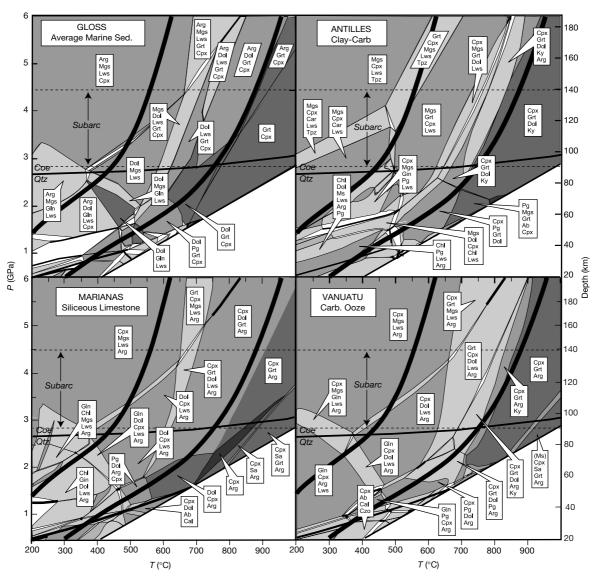


Figure 1 Phase equilibria computed for selected bulk compositions from the database of ref. 8. Further details are available in Supplementary Information. The computer programs, and the thermodynamic data and equations of state utilized by these programs, are available at www.erdw.ethz.ch/~jamie/perplex.html. Mineral abbreviations are: Ab, albite; Arg, aragonite; Cal, calcite; Car, Mg-Fe carpholite; Chl, chlorite; Coe, coesite; Cpx, clinopyroxene; Czo, clinozoisite; Dol, dolomite; Gln, glaucophane; Grt, Garnet; Ky, kyanite; Lws, lawsonite; Mgs, magnesite; Pg, paragonite; Qtz, quartz; Sa, Sanidine; Tpz, topaz.

With the exception of muscovite absence (denoted by (Ms)) in a high-temperature field of Vanuatu, muscovite + quartz/coesite + fluid is present in all phase fields. The shading denotes the variance of the phase fields. Univariant phase fields are denoted by thick lines. The semi-parallel thickest curves are geotherms for southeastern (right) and northwestern (left) Japan 12 . The subarc depth range is from ref. 18. Assemblages in the small phase fields below $\sim\!1.5\,\mathrm{GPa}$ are omitted for clarity.

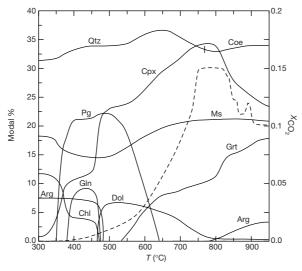


Figure 2 Modal percentages of minerals and fluid composition. Modal percentages of minerals (left ordinate and solid lines) and fluid composition (right ordinate and dashed line) are shown for the average marine sediment bulk composition ('GLOSS' in ref. 8)

along the high-temperature geotherm shown in Fig. 1. Phase abbreviations as in Fig. 1. The vertical line at $\sim\!770\,^{\circ}\text{C}$ marks the quartz–coesite equilibrium.

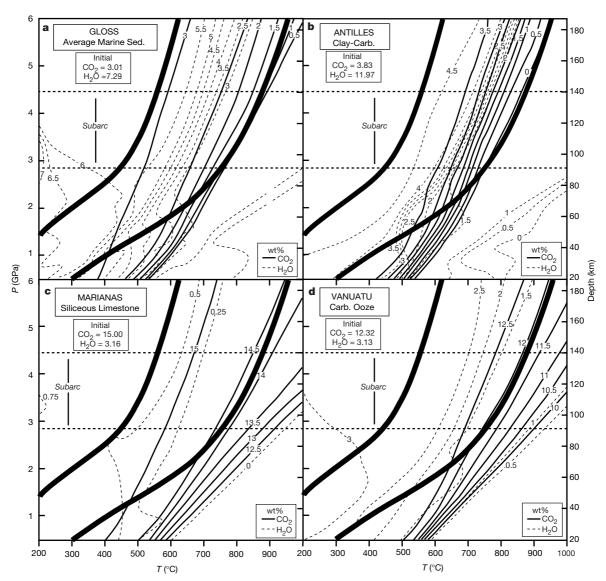


Figure 3 Weight percentages of CO_2 and H_2O for selected marine sediment bulk rock compositions (see Fig. 1). **a**, Gloss; **b**, Antilles; **c** Marianas; **d**, Vanuatu. Heavy curved lines are limiting geotherms (see Fig. 1). Values of the initial wt% CO_2 and H_2O are given in the

insets (from ref. 8). The $\rm CO_2$ and $\rm H_2O$ contents of the fluid phase can be determined by subtracting the data in these diagrams from the initial volatile contents of the protoliths.

Table 1 Subduction zone carbon budget Subducted carbon (Tmol yr-1) Sediment carbonate⁶ 1.2 Sediment organic carbon 0.8 Oceanic metabasalts¹ 3.4 5.4 Total Expelled carbon (Tmol yr-1)

*1 Tmol = 10¹² mol.

Arc magmatism²

Carbon imbalance† (Tmol yr-1)

† (Subducted carbon) - (expelled carbon)

basalts is expected in subarcs. Barring extensive infiltration of externally derived fluids, our study implies marked devolatilization under forearcs (for clay-rich marls with high-temperature geotherms) or retention of H2O and CO2 to depths well beyond subarcs (for siliceous limestones in all geotherms and clay-rich marls with low-temperature geotherms). Accordingly, most of the initial CO2 and H2O in subducted marine sediments will not be released beneath volcanic arcs. This inference is consistent with both the deficiency in the amount of CO₂ released from arc volcanoes compared to the amount of CO₂ contained within subducted carbonates (Table 1) and with the imbalance between subducted versus expelled H₂O (ref. 1).

Our equilibrium analysis implicitly assumes that there is no significant kinetic overstepping and metastability of metamorphic reactions. Although significant disequilibrium has been suggested for the transformation of anhydrous oceanic basalts and gabbros to eclogites¹⁵, the catalytic effect of H₂O (ref. 15) implies that equilibrium is more likely in dehydrating systems such as subducted

Melting is an alternative mechanism for release of volatiles from subducted sediment. Recent experiments using marine red clay¹⁶ suggest that sediment melting does not occur for the geotherms that we consider here. However, because metastable starting materials (for example, red clay) are unsuitable models for subduction-zone metamorphism and melting, confirmation of this conclusion requires experiments with more realistic initial mineral assemblages. Dissolution of minerals in supercritical fluids remains a possible, albeit largely unquantified, alternative mechanism for

As shown in Fig. 2, fluids produced by metamorphism of subducted marine sediments are H2O-rich. Consequently, expulsion of such fluids to the overlying mantle wedge would not substantially affect the P-T conditions of melting (solidus) of the mantle wedge compared to those expected in the presence of a pure

Devolatilization of subducted sediment could contribute to seismicity along the tops of subducted slabs. The continuous nature of devolatilization is compatible with the spread of earthquake hypocentres along individual subduction zones¹⁷. However, correlation of slab seismicity with metamorphic devolatilization of subducted sediments needs to consider the marked differences in devolatilization for different bulk compositions and geotherms.

Received 7 June 2000; accepted 28 February 2001.

- 1. Bebout, G. E. The impact of subduction-zone metamorphism on mantle-ocean chemical cycling. Chem. Geol. 126, 191-218 (1995).
- 2. Kerrick, D. M. & Connolly, J. A. D. Subduction of ophicarbonates and recycling of CO2 and H2O. Geology 26, 375-378 (1998).
- 3. Yaxley, G. M. & Green, D. H. Experimental demonstration of refractory carbonate-bearing eclogite and siliceous melt in the subduction regime. Earth Planet. Sci. Lett. 128, 313-325 (1994).
- 4. Molina, J. F. & Poli, S. Carbonate stability and fluid composition in subducted oceanic crust: an experimental study on H2O-CO2 bearing basalts. Earth Planet. Sci. Lett. 176, 295-310 (2000).
- 5. Domanik, K. J. & Holloway, J. R. Experimental synthesis and phase relations of phengitic muscovite from 6.5 to 11 GPa in a calcareous metapelite from the Dabie Mountains, China. Lithos 52, 51-77
- Caldeira, K. Continental-pelagic carbonate partitioning and the global carbonate-silicate cycle Geology 19, 204-206 (1991)

- Kerrick, D. M. & Connolly, I. A. D. Metamorphic devolatilization of subducted oceanic metabasalts: Implications for seismicity, arc magmatism and volatile recycling. Earth Planet. Sci. Lett. (in
- 8. Plank, T. & Langmuir, C. H. The chemical composition of subducting sediment and its consequences for the crust and mantle. Chem. Geol. 145, 325-394 (1998).
- 9. Connolly, J. A. D. Multivariable phase diagrams: an algorithm based on generalized thermodynamics. Am. J. Sci. 290, 666-718 (1990).
- 10. Holland, T. & Powell, R. An internally consistent thermodynamic data set for phases of petrologic interest, I. Metamorph, Geol. 16, 309-343 (1998).
- 11. Holland, T. & Powell, R. A compensated Redlich-Kwong (CORK) equation for volumes and fugacities of CO2 and H2O in the range 1 bar to 50 kbar and 100-1600°C. Contrib. Mineral. Petrol. 109, 265-273
- 12. Peacock, S. M. & Wang, K. Seismic consequences of warm versus cool subduction metamorphism: Examples from Southwest and Northeast Japan, Science 286, 937-939 (1999).
- 13. Becker, H. & Altherr, R. Evidence from ultra-high-pressure marbles for recycling of sediments into the mantle, Nature 358, 745-748 (1992).
- 14. Schmidt, M. W. & Poli, S. Experimentally based water budgets for dehydrating slabs and consequences for arc magma generation. Earth Planet. Sci. Lett. 163, 361-379 (1998)
- 15. Hacker, B. R. in Subduction Top to Bottom (eds Bebout, G. E., Scholl, D. W., Kirby, S. H. & Platt, J. P.) 337-346 (Monograph 96, American Geophysical Union, Washington DC, 1996).
- 16. Johnson, M. C. & Plank, T. Dehydration and melting experiments constrain the fate of subducted sediments. Geochem. Geophys. Geosyst. 1, 1525-2027 (1999).
- 17. Kirby, S., Engdahl, E. R. & Denlinger, R. in Subduction Top to Bottom (eds Bebout, G. E., Scholl, D. W., Kirby, S. H. & Platt, J. P.) 195-214 (Monograph 96, American Geophysical Union, Washington DC,
- 18. Tatsumi, Y. & Eggins, S. Subduction Zone Magmatism (Blackwell Scientific, Oxford, 1995).
- 19. Alt, J. C. & Teagle, D. A. H. The uptake of CO2 during alteration of the ocean crust. Geochim. Cosmochim, Acta 63, 1527-1535 (1999).
- 20. Marty, B. & Tostikhin, I. N. CO₂ fluxes from mid-ocean ridges, arcs and plumes. Chem. Geol. 145,

Supplementary information is available on Nature's World-Wide Web Site (http:///www.nature.com) or as paper copy from the London editorial office of Nature.

Acknowledgements

2-3

2.5 - 3.5

We thank S. Peacock for advice about subduction zone geotherms, and G. Bebout, K. Caldeira and M. Schmidt for comments and suggestions. This work was supported by the MARGINS program of the NSF.

Correspondence and requests for materials should be addressed to D.M.K. (e-mail: kerrick@geosc.psu.edu).

Adjustment to climate change is constrained by arrival date in a long-distance migrant bird

Christiaan Both* & Marcel E. Visser†

* Zoological Laboratory, Groningen University, PO Box 14, 9750 AA Haren, The Netherlands

† Netherlands Institute of Ecology, PO Box 40, 6666 ZG Heteren, The Netherlands

Spring temperatures in temperate regions have increased over the past 20 years1, and many organisms have responded to this increase by advancing the date of their growth and reproduction²⁻⁷. Here we show that adaptation to climate change in a longdistance migrant is constrained by the timing of its migratory journey. For long-distance migrants climate change may advance the phenology of their breeding areas, but the timing of some species' spring migration relies on endogenous rhythms that are not affected by climate change⁸. Thus, the spring migration of these species will not advance even though they need to arrive earlier on their breeding grounds to breed at the appropriate time. We show that the migratory pied flycatcher Ficedula hypoleuca has advanced its laying date over the past 20 years. This temporal shift has been insufficient, however, as indicated by increased selection for earlier breeding over the same period. The shift is hampered by its spring arrival date, which has not advanced. Some of the numerous long-distance migrants will suffer from